



Looking for some Glue

- Radical options removed in France, but finding a sense of direction remains tricky
- With inflation on a plateau and a resilient labour market, the ECB feels little pressure to accelerate the cuts
- The case for a September cut by the Fed is becoming even stronger

Although the ranking of the three blocks in the final round of the French elections came as a surprise relative to the first round and the polls (far-right RN ended in third position), the likeliest scenario we have been contemplating since the announcement – that none of the main groups would secure an absolute majority – has materialised. Another surprise though is that the most extreme factions taken together will not have the numbers to pass a motion of no confidence to stop a "central coalition" from governing. This is positive in terms of political stability for France, but forging such coalition is still likely to prove difficult. Numerically, the components of the left excluding hard-left LFI, together with the centrists may - just – get to an absolute majority but finding a political agreement would be tricky, as the left is starting from a quite demanding position on the economy. "Institutional glue" is in short supply in the traditionally adversarial political system of France. A minority, technical government is an option, to break the deadlock, but this would likely only focus on delivering "minimalist" policies – albeit crucially a budget for 2025.

With uncertainty lingering in France, and a far from shiny dataflow in Germany, the continuation of the removal of monetary restriction by the ECB would help. The June print for the Euro area CPI was not concerning – the momentum for services prices has improved – but inflation is on a plateau still visibly above 2% which we expect to continue until the autumn. In a context of labour market resilience (a point highlighted by Christine Lagarde in her speech in Sintra), the Governing Council is unlikely to accelerate the rate cuts (we still expect them for September and December).

In line with the points we made last week, the US dataflow continues to build a compelling case for a Fed cut in September, with the rise in the unemployment rate getting tantalisingly close to the "Sahm rule" threshold. There is still no sense of urgency there – New York Fed President Williams made it plain last week – but dithering too long could prove costly.



French elections Round 2

In contrast with the first round for which polls had been quite accurate, the second round came with a major surprise: while expected to emerge with the highest number of deputies – albeit probably short of an absolute majority – far-right Rassemblement National (RN) came out in the third position, behind the left alliance and a more resilient than expected Macronist "Ensemble" group as a close second. Centre-Right les Republicains (LR) also fared better than expected. Still, the likeliest scenario after the first round – that no block would gain an absolute majority of 289 seats— has materialised.

The French ministry of Interior published the results in the 577 constituencies. RN and its allies secured 143 seats, the left alliance Nouveau Front Populaire (NFP) 182, Ensemble 168 and LR, together with other centre-right candidates who had not allied themselves to RN, 60 seats. Even when adding the 6 "other centrists", the most often discussed potential coalition (Ensemble + the centre right) would be far away from the threshold with 234 seats. So, we know now that the most radical policy proposals will not be implemented, but it remains unclear how France will be governed. However, another key difference with the projections before the second round is that the far-left La France Insoumise (LFI) and RN are also, when taken together, very far away from the absolute majority needed to prevent a "central coalition" from governing by voting a motion of no confidence. This removes a crucial risk. Yet, forging such coalition could prove difficult.

Before briefly discussing the political dynamics, it is worth exploring the pure arithmetic. A key issue is the breakdown within the left alliance across the hard-left left (LFI), the socialists Parti Socialiste (PS), the Greens Europe Ecologie Les Verts (EELV) and the Communists. LFI (40% of the left alliance seats) immediately rejected any compromise outside the left alliance. The other groups expressed – often with a high number of internal nuances, for instance within PS – some willingness to contemplate a form of dialogue. However, even when adding all their forces to the left-wing independent deputies outside the alliance, Ensemble and various centrists, the majority threshold would be hit by only a very small margin (at the point of writing, the precise breakdown within the left was unavailable but we find a figure around 295). To solidify such already tricky potential coalition, adding the centre-right would be helpful (this would bring such block towards roughly 350 seats), but it would be even more difficult to find political agreements across such an even wider coalition, and LR spokespeople have not so far expressed any appetite for wide political arrangements.

Judging by the various statements on TV studios on Sunday night, it seems that the left-wing groups implicitly or explicitly "open to dialogue" — basically the components of the left which historically had direct government experience — want to start from a fairly maximalist position to possibly snatch significant concessions from the centrists on public spending, or on the recent pension reform, presenting the radical platform of the left alliance as the basis for discussion.

A proper minority government, or a technical government, could be another solution to break the deadlock. While LR and significant parts of the left beyond LFI would not have to formally approve bills – in particular, the budget for 2025 – they could accept NOT to table a motion of no confidence and thus allow the legislative process to remain operational. This would however likely require a form of "minimalist" policymaking, avoiding making too big decisions to avoid triggering the opposition of any of the camps. This would minimise disruption, but without providing much clarity on the French macroeconomic trajectory, at a time when fiscal action is called for, as we have already discussed in Macrocast.

A key immediate issue is how France will maintain some government continuity while a political solution is found. Incumbent Prime Minister Gabriel Attal announced on TV on Sunday night that he would tender his resignation to the President on Monday but at the same time expressed his readiness to remain at his post in the current busy context for France with the Olympic games. Technically, in France a "resigning government" continues to operate until a new cabinet is formed, managing "current affairs" although no new significant measures can be implemented. French Courts allow for some leeway to deal with "urgent matters" — especially anything having to do with public order — but they have become increasingly restrictive over time. Still, nothing forces the President to accept the Prime Minister (PM)'s resignation, and Gabriel Attal could be formally re-appointed. As we explained two weeks ago, a Prime Minister does not need to request a vote of confidence in the National Assembly — which will reconvene on 18 July. We maintain



our view that elaborating the budget bill – which needs to be transmitted to parliament in early October at the latest – is the real deadline for a political solution to emerge.

Discussing European inflation

As clarity may not emerge quickly in France, a wait-and-see attitude may continue to hamper growth there (the decline in the Purchasing Managers' Index (PMI) survey for June was a first indication of the damage), although the setback for the most extreme policy options may put a limit to uncertainty. Yet, **the dataflow has not been kind to the Euro area outside France either**. Industrial production fell badly in Germany in May by 2.5% on the month after a paltry gain of 0.1% in April, leaving the carryover for Q2 at -1.1%qoq after +0.4% in Q1. This is getting concerning since a general rebound in the global manufacturing cycle would normally be favourable to the German economy. Given the general commitment to fiscal restraint — albeit now with a question mark on France — this makes the continuation of the reversal of the monetary policy stance even more urgent in the Euro area. There was not much however in the consumer prices print for June to speed up the process.

Headline inflation was in line with market expectations, at 2.5%yoy, receding from May (2.6%). However, core inflation came out slightly above expectations (2.9%yoy against 2.8%), unchanged from May. This confirms that **European** inflation is currently on a plateau, and because of base effects we do not expect a resumption of a visible decline before this autumn (see Exhibit 1). The picture looks however brighter when looking at the 3-month annualised changes: the crucial services prices decelerated in June (see Exhibit 2), even if they remain on a high pace by historical standards.

Exhibit 1 – In the middle of the plateau

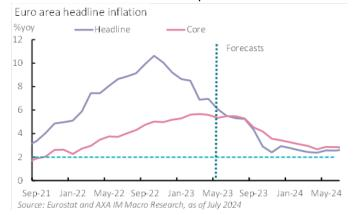
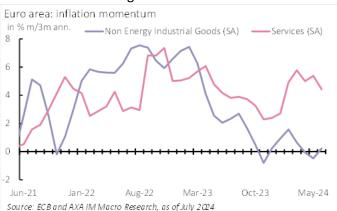


Exhibit 2 – Still some good news on the services side



Still, disinflation proceeds at too slow a pace to move the dial in favour of an accelerated removal of monetary restriction by the European Central Bank (ECB). In her speech at the central bank's annual conference in Sintra, Christine Lagarde's main point – from a policy setting point of view – was a specific feature of the current cycle: the combination of a decent real economy, with in particular no marked deterioration of the labour market, with a monetary tightening which initially proceeded at a fast pace. We would highlight this extract: "The strong labour market means that we can take time to gather new information, but we also need to be mindful of the fact that the growth outlook remains uncertain". This, combined with a disinflation plateau, is in our view indicative of a central bank which is obviously preparing to cut more, but which can afford to do so at a measured pace. This strengthens our view that the next cut will come in September, and then in December.

Where the sky is clearing maybe faster than the ECB has been fearing over the last few months on the FX side. Indeed, even though the Governing Council proved in June that it could act without waiting for the Federal Reserve (Fed), there could be limits to the magnitude of the removal of restriction on the European side if a persistent standstill on the American side triggered a significant depreciation of the Euro, beyond the effect of a "risk premium" linked to the French elections. Such scenario of lasting divergence in the policy stance of the Fed and the ECB is now looking less likely.



More signs the US is landing – at last

The market is now taking more and more seriously the possibility the Fed cuts its policy rate in September – our baseline – pricing in as of last Friday a 75% probability of such move, against 55% a week before, as the dataflow continues to point to a landing of the US economy which albeit probably soft, would still be consistent with removing some of the current monetary restriction sooner rather than later. The ISM survey was one key input. We have already mentioned in Macrocast the disconcerting gyrations in its services component, but after an unexpected rebound in May, it joined again the manufacturing sector in contraction territory in June. Moreover, the forward-looking "new order" component in services fell in contraction territory for the first time since the post-Covid reopening. Hiring expectations continued to wallow below 50 as they have been doing since the autumn of 2023 (see Exhibit 3).

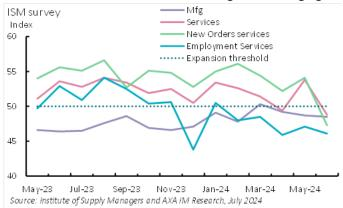


Exhibit 3 – Services and manufacturing contracting again

There has been some disconnect lately between the surveys and actual job creation as reflected in the Establishment survey of the payroll report. In the private sector, job creation, after falling significantly below the pre-Covid trend in the summer of 2023 when measuring it on a 3-month annualised basis, started a recovery in the autumn of last year. This has however been reversing at the end of Q1 2024, with a more significant slowdown in June (see Exhibit 4): true, the headline payroll number came out again above expectations in June (206K versus 190K) but April and May were significantly revised down (111K) and the contribution from government hiring – which is largely disconnected from the fundamental dynamics of the economy – boosted the June print by 70K.

Meanwhile, the unemployment rate ticked higher to 4.1% in June, the highest level since November 2021. It is getting tempting to test this against "Sahm rule", proposed by Fed economist Claudia Sahm as a way to identify the start of a recession in "almost real time", i.e., well before it is called by the National Bureau of Economic Research (NBER). It is based on the very simple observation that, in every case over the last 7 recessions, the 3-month average of the unemployment rose by more than 0.5 percentage point above its low of the last 12 months three months after the recession started – which would still give much headway since it takes the NBER between 4 months and nearly 2 years to retroactively identify a recession. The "Sahm threshold" currently stands at 4.07%, which is tantalizingly close to the 4% average observed over April-June (see Exhibit 5).



Exhibit 4 – Still creating jobs, but more slowly

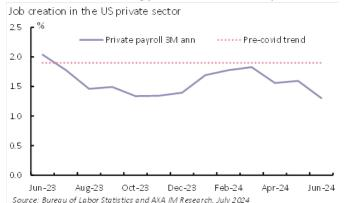
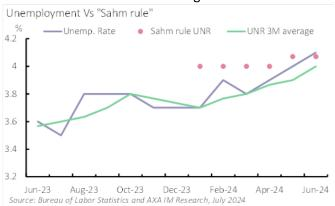


Exhibit 5 - On the brink of hitting the "Sahm rule"



Now, it may well be that 2024 would be the first year the Sahm rule would fail to be predictive. Indeed, the labour market has been subjected to such massive shocks since 2020 that the ongoing rise in unemployment might be better described as a return to normality rather than heralding a proper contraction in activity. Still, we argued a few weeks ago that "it would not take much" in terms of magnitude of an economic slowdown to bring inflation back to 2%. Using a simple model inspired by Bernanke and Blanchard mixing households' price expectations and "under-employment rate", we calculated that a rise in the latter of less than 3 percentage points, so even smaller than what was observed during the mini recession of 2001, would suffice. We are not there, but **the slowdown of the US hiring dynamics seems to be already cooling wages down.** The 3-month change in pay per hour has been somewhat erratic recently, but it now seems anchored below 4% (see Exhibit 6), which would be consistent with a gradual return to 2% inflation given the recent trend in productivity.



Given past disappointments on the disinflation path, the Fed is likely to maintain a very prudent messaging. New York Fed President Williams set the – balanced – tone last week, stating that "inflation is now around 2-1/2%, so we have seen significant progress in bringing it down. But we still have a way to go to reach our 2% target on a sustained basis". This is certainly not a central bank which sounds ready to take action – leaving the July meeting as an occasion to gently alter communication – but if the dataflow does not suddenly deviate from the course set over the last few weeks, refusing to cut in September will be difficult to justify.



Country/F	Region	What we focused on last week	What we will focus on in next weeks
	 Payr revision ISM drop JOLT FOM 	rolls (Jun) dropped to 206k, down from downward sed 218k in May (from 272k), unemp rose to 4.1% AHE up +0.3%mom indices (Jun) mfg dipped to 48.5, but non-mfg oped to 48.8 – a 4-year low TS (May) vacancies surprise +221k to 8.14m MC minutes (Jun) repeated 'further confidence'	 President Biden's performances with growing doubts over his ability to run in November elections CPI inflation (Jun) soft headline and core expected again to add to Fed's confidence for later easing Fed Chair Powell semi-annual monetary testimony to Senate and House PPI inflation (Jun) to round detail for PCE price view Continuing jobless claims have been on rising trend
# # # # # # # # # # # # # # # # # # #	€ • EMU	man industrial production fell 2.5% mom in May. J flash inflation (Jun): 2.5%yoy for headline, 2.9% core, small upside surprise due to goods	 French parliamentary 2nd round result. The RN fared much worse than what the polls predicted and came out third. No easy majority can emerge quickly though.
	writ at ui • BoE cut i • BoE	ing). But vote share remains broadly unchanged nder 40%	 BRC total sales likely rose to 1.0% in Jun, from 0.4% in May Monthly GDP likely ticked up by 0.1%mom in May RICS house price balance looks set to hold broadly steady at -17%
	+11 • PMI: 49.8	– non-mfg unch at +33 s (Jun, f) services revised down to 49.4, from FE	 Av, cash earnings – expected to ease slightly PPI set to rise 0.4%mom in Jun; yoy up at 3.0%, from 2.4% Machinery orders set to rise 1.5%mom in May, after a 2.9% drop in Apr.
*	in A _l	pril in services fell to 51.2 in May from 54.0 in April	 10-17 July: Credit data (June) including total social financing, M2 money supply, new loans & FDI 10 July: CPI & PPI (June) 12 July: Trade data (June)
EMERGIN	• June Taiw Thai • May	e CPI (%yoy): Indonesia (2.5%), Korea (2.4%), van (2.4%), Peru (2.3%), Philippines (3.7%), land (0.6%) & Turkey (71.2%)	 CB: Korea (3.5%) & Malaysia (3.0%) are expected to stay on hold. Peru should cut -25bps to 5.50% June CPI: Brazil, Colombia, Czechia, Hungary, India, Mexico, Romania & Russia May industrial production: Czechia, India, Malaysia, Turkey & South Africa
Upcoming events	US:	Tue: NFIB survey (Jun), Fed Chair Powell semi-annual testimony to Senate; Wed: Fed Chair Powell semi-annual testimony to House Financial Services committee; Thu: CPI (Jun), Weekly jobless claims; Fri: PPI (Jun), Michigan consumer sentiment and inflation expectations (Jul, p)	
	Euro Area:	Wed: It Industrial production (May); Fri: Ge Current a	ccount (May), Fr, Sp HICP (Jun)
	UK:	Tue: BRC Retail Sales Monitor (Jun); Thu: RICS Sur	vey (Jun), GDP and monthly output (May), Trade (May)
	Japan:	Mon: Current account and trade balance (May);	Thu: Private 'core' machinery orders (May)
	China:	Wed: CPI (Jun), Trade balance (Jun)	



Our Research is available online: www.axa-im.com/investment-institute



About AXA Investment Managers

AXA Investment Managers (AXA IM) is a leading global asset manager offering a diverse range of global investment opportunities in both alternative and traditional asset classes. Through our products we aim to diversify and grow portfolios, while delivering long-term investment performance and value for clients.

AXA IM manages approximately €844 billion in assets, of which €480 billion are categorised ESG-integrated, sustainable or impact as at the end of December 2023. We are committed to reaching net zero greenhouse gas emissions by 2050 across all eligible assets, and to integrating ESG principles across our business, from stock selection to our corporate actions and culture.

Part of the AXA Group, a worldwide leader in insurance and asset management, AXA IM employed over 2,700 employees and operates from 23 offices in 18 countries globally at end of December 2023

Visit our website: http://www.axa-im.com Follow us on Twitter: @AXAIM & @AXAIM UK

Follow us on LinkedIn: https://www.linkedin.com/company/axa-investment-managers

Visit our media centre: www.axa-im.com/en/media-centre

This document is for informational purposes only and does not constitute investment research or financial analysis relating to transactions in financial instruments as per MIF Directive (2014/65/EU), nor does it constitute on the part of AXA Investment Managers or its affiliated companies an offer to buy or sell any investments, products or services, and should not be considered as solicitation or investment, legal or tax advice, a recommendation for an investment strategy or a personalized recommendation to buy or sell securities.

It has been established on the basis of data, projections, forecasts, anticipations and hypothesis which are subjective. Its analysis and conclusions are the expression of an opinion, based on available data at a specific date.

All information in this document is established on data made public by official providers of economic and market statistics. AXA Investment Managers disclaims any and all liability relating to a decision based on or for reliance on this document. All exhibits included in this document, unless stated otherwise, are as of the publication date of this document.

Furthermore, due to the subjective nature of these opinions and analysis, these data, projections, forecasts, anticipations, hypothesis, etc. are not necessary used or followed by AXA IM's portfolio management teams or its affiliates, who may act based on their own opinions. Any reproduction of this information, in whole or in part is, unless otherwise authorised by AXA IM, prohibited.

Issued in the UK by AXA Investment Managers UK Limited, which is authorised and regulated by the Financial Conduct Authority in the UK. Registered in England and Wales No: 01431068. Registered Office: 22 Bishopsgate London EC2N 4BQ.

In other jurisdictions, this document is issued by AXA Investment Managers SA's affiliates in those countries.

© AXA Investment Managers 2024. All rights reserved